

**BlackRock** 

April 2024

Unless otherwise stated, Performance, Portfolio Breakdowns and Net Asset information as at: 30-Apr-2024. All other data as at 14-May-2024.

This document is marketing material. For Investors in the UK. Investors should read the KIID/PRIIPs document and prospectus prior to investing, and should refer to the prospectus for the funds full list of risks.

# **FUND OVERVIEW**

- The Fund aims to generate a high income on your investment.
- The Fund invests globally in the full range of assets in which a UCITS may invest, including equity securities (e.g. shares), fixed income (FI) securities (such as bonds), funds, cash, deposits and money market instruments (i.e. debt securities with short term maturities).
- The Fund is actively managed and the asset classes and the extent to which the Fund is invested in these may vary without limit depending on market conditions and other factors at the investment adviser's (IA) discretion. In selecting these, the IA may take into consideration a composite benchmark comprising MSCI World Net Index (70%) and the Bloomberg Global Aggregate Bond Index USD Hedged (30%) (the "Index") when constructing the Fund's portfolio, and for risk management purposes to ensure that the active risk (i.e. degree of deviation from the Index) taken by the Fund remains appropriate given the Fund's investment objective and policy. Whilst the Index is used by the IA in constructing the portfolio of the Fund, the IA is not bound by its components or weighting when selecting investments. The IA may also use its discretion to invest in securities not included in the Index in order to take advantage of specific investment opportunities. The Fund's portfolio holdings are expected to deviate materially from the Index. The components of the Index (i.e. MSCI World Index and Bloomberg Global Aggregate Bond Index US Hedged) may be quoted separately in marketing material related to the Fund.

# **RISK INDICATOR**

Lower Risk
Potentially Lower Rewards
Potentially Higher Rewards

1 2 3 4 5 6 7

**CAPITAL AT RISK:** The value of investments and the income from them can fall as well as rise and are not guaranteed. Investors may not get back the amount originally invested.

# **KEY RISKS:**

- Credit risk, changes to interest rates and/or issuer defaults will have a significant impact
  on the performance of fixed income securities. Potential or actual credit rating
  downgrades may increase the level of risk.
- Currency Risk: The Fund invests in other currencies. Changes in exchange rates will therefore affect the value of the investment.
- The value of equities and equity-related securities can be affected by daily stock market
  movements. Other influential factors include political, economic news, company
  earnings and significant corporate events.
- Derivatives may be highly sensitive to changes in the value of the asset on which they are based and can increase the size of losses and gains, resulting in greater fluctuations in the value of the Fund. The impact to the Fund can be greater where derivatives are used in an extensive or complex way.
- Counterparty Risk: The insolvency of any institutions providing services such as safekeeping of assets or acting as counterparty to derivatives or other instruments, may expose the Fund to financial loss.
- Credit Risk: The issuer of a financial asset held within the Fund may not pay income or repay capital to the Fund when due.
- Liquidity Risk: Lower liquidity means there are insufficient buyers or sellers to allow the Fund to sell or buy investments readily.

# **KEY FACTS**

Asset Class: Multi Asset

Fund Launch Date: 06-Feb-2018
Share Class Launch Date: 06-Feb-2018

**Share Class Currency:** USD **Use of Income:** Distributing

Net Assets of Fund (M): 2,743.83 USD

Morningstar Category: USD Flexible Allocation

SFDR Classification: Other Domicile: Luxembourg ISIN: LU1564329388

Management Company: BlackRock

(Luxembourg) S.A.
\* or currency equivalent

# **FEES AND CHARGES**

**Annual Management Fee: 0.75%** 

Ongoing Charge: 0.99% Performance Fee: 0.00%

### **DEALING INFORMATION**

Minimum Initial Investment: 100,000 USD \*

Settlement: Trade Date + 3 days

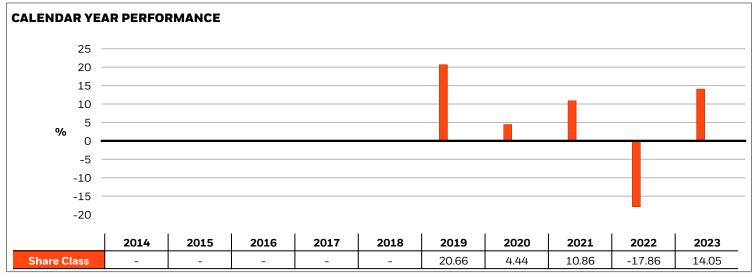
**Dealing Frequency:** Daily, forward pricing basis

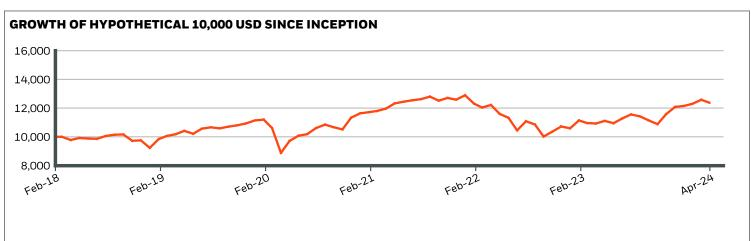
\* or currency equivalent

# **PORTFOLIO MANAGER(S)**

Justin Christofel Alex Shingler

# **BlackRock**





| CUMULATIVE & ANNUALISED PERFORMANCE |                |      |       |      |            |                     |      |                    |  |  |
|-------------------------------------|----------------|------|-------|------|------------|---------------------|------|--------------------|--|--|
|                                     | CUMULATIVE (%) |      |       |      |            | ANNUALISED (% p.a.) |      |                    |  |  |
|                                     | 1m             | 3m   | 6m    | YTD  | <b>1</b> y | 3у                  | 5у   | Since<br>Inception |  |  |
| Share Class                         | -1.70          | 1.76 | 13.65 | 2.36 | 11.33      | 0.11                | 3.50 | 3.53               |  |  |

The figures shown relate to past performance. Past performance is not a reliable indicator of current or future performance and should not be the sole factor of consideration when selecting a product or strategy. Share Class and Benchmark performance displayed in USD, hedged share class benchmark performance is displayed in USD. Performance is shown on a Net Asset Value (NAV) basis, with gross income reinvested where applicable. The return of your investment may increase or decrease as a result of currency fluctuations if your investment is made in a currency other than that used in the past performance calculation. **Source:** BlackRock

Share Class BGF Dynamic High Income FundClass D6 U.S. Dollar

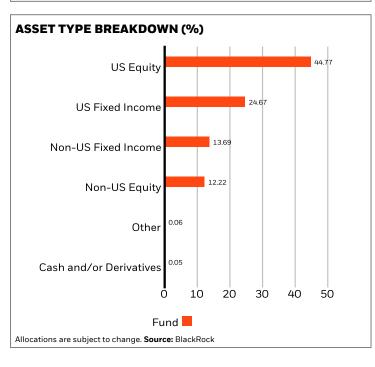
# **BlackRock**

| TOP 10 HOLDINGS (%)                               |     |  |
|---|-----|--|
| ISH MSCI USA Qty Div ESG UCITS ETF 4.91           | ا%ا |  |
| ISHARES CORE S&P 500 UCITS ETF (DI 3.08           | 3%  |  |
| ISHARES \$ HIGH YIELD CRP BND ETF \$ 1.68         | 3%  |  |
| MSFT SOCIETE GENERALE SA 9.546/7/2024 1.45        | 5%  |  |
| TAIWAN SEMICONDUCTOR MANUFACTURING 0.69           | 9%  |  |
| GOOGL MIZUHO MARKETS CAYMAN LP 0.68 10.086/7/2024 | 3%  |  |
| MICROSOFT CORP 0.63                               | 3%  |  |
| TREASURY (CPI) NOTE 2.375 01/15/2025 0.52         | 2%  |  |
| TREASURY (CPI) NOTE 0.25 01/15/2025 0.52          | 2%  |  |
| AAPL ROYAL BANK OF CANADA 11.614/30/2024 0.50     | )%  |  |
| Total of Portfolio 14.66                          | 3%  |  |
| Holdings subject to change                        |     |  |

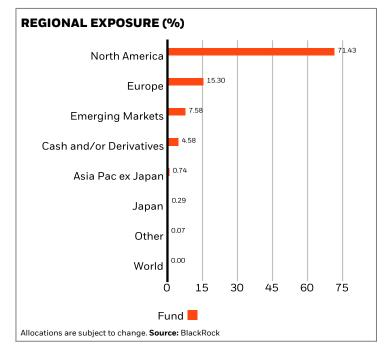
# PORTFOLIO CHARACTERISTICS

Weighted Average Market Capitalization (M): 282,545 USD

 $\label{eq:modified Duration:1.38}$  Price to Book Ratio: 1.90x Price to Earnings Ratio: 15.58x Number of Holdings: 1,792



# GEOGRAPHIC BREAKDOWN (%) Exposure breakdowns data is unavailable at this time.



# **BlackRock**

# **GLOSSARY**

**SFDR Classification: Article 8:** Products that promote environmental or social characteristics and promote good governance practices. **Article 9:** Products that have sustainable investments as an objective and follow good governance practices. **Other:** Products that do not meet the criteria to be classified as Article 8 or 9.

**Modified Duration:** A measure of price sensitivity of a bond to changes in interest rates. The Modified Duration of the fund is calculated as the average of the underlying bonds' modified duration values, adjusted to take account of their relative weight (size) within the fund.

**Price to Earnings:** A valuation ratio of a company's current share price compared to its per-share earnings in the current forecast year, calculated as current share price divided by current earnings per share.

**Average Market Cap:** The average market capitalization of a fund's equity portfolio gives you a measure of the size of the companies in which the fund invests. Market capitalization is calculated by multiplying the number of a company's shares outstanding by its price per share.

**Price to Book Ratio:** represents the ratio of the current closing price of the share to the latest quarter's book value per share.

### IMPORTANT INFORMATION:

In the UK and Non-European Economic Area (EEA) countries: this is issued by BlackRock Investment Management (UK) Limited, authorised and regulated by the Financial Conduct Authority. Registered office: 12 Throgmorton Avenue, London, EC2N 2DL. Tel: + 44 (0)20 7743 3000. Registered in England and Wales No. 02020394. For your protection telephone calls are usually recorded. Please refer to the Financial Conduct Authority website for a list of authorised activities conducted by BlackRock.

**BGF Funds:** This document is marketing material. BlackRock Global Funds (BGF) is an open-ended investment company established and domiciled in Luxembourg which is available for sale in certain jurisdictions only. BGF is not available for sale in the U.S. or to U.S. persons. Product information concerning BGF should not be published in the U.S. BlackRock Investment Management (UK) Limited is the Principal Distributor of BGF and may terminate marketing at any time. In the UK subscriptions in BGF are valid only if made on the basis of the current Prospectus, the most recent financial reports and the Key Investor Information Document, and in EEA and Switzerland subscriptions in BGF are valid only if made on the basis of the current Prospectus, the most recent financial reports and the Packaged Retail and Insurance-based Investment Products Key Information Document (PRIIPs KID), which are available in the jurisdictions and local language where they are registered, these can be found at www.blackrock.com on the relevant product pages. Prospectuses, Key Investor Information Documents, PRIIPs KID and application forms may not be available to investors in certain jurisdictions where the Fund in question has not been authorised. Investors should understand all characteristics of the funds objective before investing. For information on investor rights and how to raise complaints please go to https://www.blackrock.com/corporate/compliance/investor-right available in in local language in registered jurisdictions.

Any research in this document has been procured and may have been acted on by BlackRock for its own purpose. The results of such research are being made available only incidentally. The views expressed do not constitute investment or any other advice and are subject to change. They do not necessarily reflect the views of any company in the BlackRock Group or any part thereof and no assurances are made as to their accuracy.

This document is for information purposes only and does not constitute an offer or invitation to anyone to invest in any BlackRock funds and has not been prepared in connection with any such offer.

© 2024 BlackRock, Inc. All Rights reserved. BLACKROCK, BLACKROCK SOLUTIONS and iSHARES are trademarks of BlackRock, Inc. or its subsidiaries in the United States and elsewhere. All other trademarks are those of their respective owners.